

# Modular Cooking Range Line 900XP 4-Burner Gas Boiling Top, 10 kW

| ITEM #  |  |  |
|---------|--|--|
| MODEL # |  |  |
| MODEL # |  |  |
| NAME #  |  |  |
| SIS #   |  |  |
|         |  |  |
| AIA #   |  |  |



391003 (E9GCGH4C0M)

4-Burner (10 kW each) gas Boiling Top

# **Short Form Specification**

### Item No.

To be installed on open base installations, bridging supports or cantilever systems. High efficiency flower flame burners with continuous power regulation and optimized combustion. Flame failure device as standard on burners to protect against accidental extinguishing. Exterior panels of unit in stainless steel with Scotch Brite finish. Pan supports in heavy duty cast iron. Extra strength work top in heavy duty 2 mm stainless steel. Rightangled side edges to allow flush-fitting junction between units.

## Main Features

- Unit to be mounted on open base cupboards, bridging supports or cantilever systems.
- The four 10 kW high efficiency burners are available in 100 mm diameter with continuous power regulation from 2.2 kW to 10 kW.
- Gas appliance supplied for use with natural or LPG gas, conversion jets supplied as standard.
- Large sized pan support in cast iron (stainless steel as option) with long center fins to allow the use of the largest down to the smallest pans.
- Burners with optimized combustion.
- Flame failure device on each burner protects against gas leakage when accidental extinguishing of the flame occurs.
- Protected pilot light.
- The special design of the control knob system guarantees against water infiltration.
- IPX5 water protection.
- Control knobs provide smooth, continuous rotation from min to max power level.
- Suitable for countertop installation.

## Construction

- Unit is 930 mm deep to give a larger working surface area.
- All exterior panels in Stainless Steel with Scotch Brite finishing.
- AISI 304 stainless steel worktop, 2mm thick.
- Model has right-angled side edges to allow flush fitting joints between units, eliminating gaps and possible dirt traps.

## Optional Accessories

| <ul> <li>Junction sealing kit</li> </ul>  | PNC 206086 🖵 |
|---|--------------|
| <ul> <li>Draught diverter, 150 mm diameter</li> </ul>   | PNC 206132 🗖 |
| <ul> <li>Matching ring for flue<br/>condenser, 150 mm diameter</li> </ul>                             | PNC 206133 □ |
| <ul> <li>Support for bridge type installation, 800mm</li> </ul>                                       | PNC 206137 □ |
| <ul> <li>Support for bridge type installation, 1000mm</li> </ul>                                      | PNC 206138 🗖 |
| <ul> <li>Support for bridge type installation, 1200mm</li> </ul>                                      | PNC 206139 🗖 |
| <ul> <li>Support for bridge type installation, 1400mm</li> </ul>                                      | PNC 206140 🗆 |
| <ul> <li>Support for bridge type installation, 1600mm</li> </ul>                                      | PNC 206141 🗆 |
| <ul> <li>Single burner smooth plate for<br/>direct cooking - fits frontal<br/>burners only</li> </ul> | PNC 206171 🗖 |

#### APPROVAL:





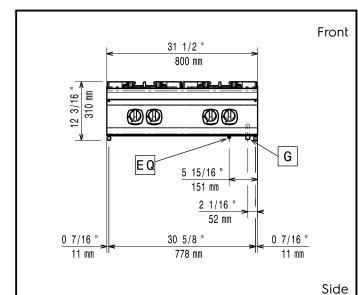
# Modular Cooking Range Line 900XP 4-Burner Gas Boiling Top, 10 kW

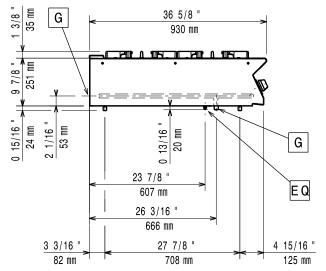
| Single burner ribbed plate for direct<br>cooking - fits frontal burners only | PNC 206172  |   |
|--|-------------|---|
| • Flue condenser for 1 module, 150   | PNC 206246  |   |
| mm diameter  • Water column with swivel arm                                  | PNC 206289  | П |
| (water column extension not included)  | 1110 200207 | _ |
| • Water column extension for 900 line  | PNC 206290  |   |
| <ul> <li>Stainless steel double grid for 2 burners</li> </ul>                | PNC 206298  |   |
| • Chimney upstand, 800mm   | PNC 206304  |   |
| <ul> <li>Back handrail 800 mm</li> </ul>                                     | PNC 206308  |   |
| • Back handrail 1200 mm  | PNC 206309  |   |
| • Wok pan support for open burners (700/900)                                 | PNC 206363  |   |
| • Kit town gas nozzles (G150) for 900 gas boiling top                        | PNC 206384  |   |
| <ul> <li>Kit G.25.3 (NI) gas nozzles for 900<br/>top gas cookers</li> </ul>  | PNC 206457  |   |
| • Side handrail-right/left hand (900XP)                                      | PNC 216044  |   |
| • Frontal handrail, 800mm  | PNC 216047  |   |
| • Frontal handrail, 1200mm   | PNC 216049  |   |
| • Frontal handrail, 1600mm   | PNC 216050  |   |
| <ul> <li>Large handrail - portioning shelf,<br/>400mm</li> </ul>             | PNC 216185  |   |
| <ul> <li>Large handrail - portioning shelf,<br/>800mm</li> </ul>             | PNC 216186  |   |
| • 2 side covering panels for top appliances                                  | PNC 216278  |   |
| Stainless steel wok pan, design in<br>line with wok cuvette                  | PNC 911000  |   |
| • Pressure regulator for gas units   | PNC 927225  |   |
|  |             |   |

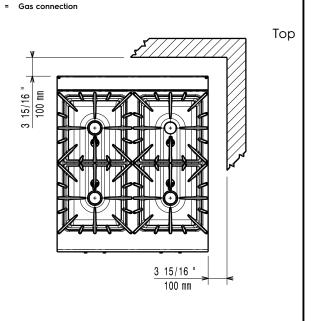




# **Modular Cooking Range Line** 900XP 4-Burner Gas Boiling Top, 10







#### Gas

Gas Power:

391003 (E9GCGH4C0M) 40 kW

Standard gas delivery: Natural Gas G20 (20mbar)

Gas Type Option: LPG; Natural Gas

Gas Inlet: 1/2"

## **Key Information:**

ISO 9001; ISO 14001 - ISO Front Burners Power: 9001; ISO 14001 kW

**Back Burners Power:** 10 - 10 kW

**Back Burners Dimension -**

Ø 100 Ø 100

Front Burners Dimension -

Ø 100 Ø 100

External dimensions, Width: 800 mm External dimensions, Depth: External dimensions, Height: Net weight: Shipping weight: 71 kg

930 mm 250 mm 79 kg

Shipping height: Shipping width: Shipping depth: Shipping volume: Certification group:

530 mm 1020 mm 860 mm 0.46 m<sup>3</sup>

N9CG

If appliance is set up or next to or against temperature sensitive furniture or similar, a safety gap of approximately 150 mm should be maintained or some form of heat insulation fitted.

